




Tangra[™]S Pro AgriPV 375-390W

N-Type High efficiency Bifacial Dual Glass Module





Bifacial technology enables additional energy harvesting from rear side (up to 30%)



30-year lifespan delivers 10-30% more power compared with conventional P-type modules



The natural lack of LID in the N-type solar cell can increase power generation



Excellent low irradiance performance



Better light trapping and current collection to improve module power output and reliability



Industry-leading, lowest thermal coefficient



Optimized electrical design and lower operating current for reduced hot spot loss and better temperature



Certified to withstand 2400 Pa of wind load and 5400 Pa of snow load



100% triple EL test, which greatly reduces the hidden cracks rate

WARRANTY INSURANCE



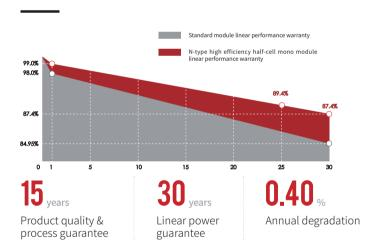






^{*} Optional performance warranty insurance. Please contact our local sales staff for more information.

LINEAR PERFORMANCE WARRANTY



COMPREHENSIVE CERTIFICATES







ISO 9001: Quality Management System

ISO 14001: Environmental Management System Standard

ISO 45001: International Occupational Health and

Safety Assessment System Standard

SA8000: 2014 Social Accountability Management System

* Different markets have different certification requirements. Also, the products are under rapid innovation. Please confirm the certification status with regional sales representatives.

ELECTRICAL CHARACTERISTICS



Model of modules	TS-BGT48(375)		TS-BGT48(380)		TS-BGT48(385)		TS-BGT48(390)	
	STC	NMOT	STC	NMOT	STC	NMOT	STC	NMOT
$\operatorname{Maximum}\operatorname{power}-\operatorname{P}_{\operatorname{mp}}(\operatorname{W})$	375	282	380	286	385	290	390	294
Open-circuit voltage $- V_{oc}$ (V)	34.55	32.61	34.75	32.80	34.95	32.99	35.15	33.18
Short-circuit current $-I_{sc}(A)$	13.80	11.15	13.86	11.20	13.92	11.25	13.98	11.30
$\text{Maximum power voltage} - V_{mp}(V)$	29.01	27.16	29.12	27.26	29.23	27.36	29.45	27.57
$\operatorname{Maximum}\operatorname{power}\operatorname{current}-\operatorname{I}_{\operatorname{mp}}\left(\operatorname{A}\right)$	12.92	10.40	13.05	10.50	13.18	10.61	13.23	10.65
Module efficiency $-\eta_m$ (%)	14.5		14.7		14.9		15.1	

STC (Standard Testing Conditions): Irradiance 1000W/m², Cell Temperature 25 °C , Spectra at AM1.5 NMOT (Nominal Module Operating Temperature): Irradiance 800W/m², Ambient Temperature 20°C , Spectra at AM1.5, Wind at 1m/s

ELECTRICAL CHARACTERISTICS WITH DIFFERENT POWER BIN (REFERENCE TO 13.5% IRRADIANCE RATIO)

Peak power (P _{max}) (W)	415	421	427	432
Open circuit voltage (V _{oc}) (V)	34.55	34.75	34.95	35.15
Short circuit current (I _{sc}) (A)	15.29	15.36	15.42	15.49
${\rm MPP\ voltage-V_{mp}(V)}$	29.01	29.12	29.23	29.45
MPP current $-I_{mp}$ (A)	14.32	14.46	14.60	14.66

STRUCTURAL CHARACTERISTICS

Module dimensions (L*W*H)	2278 x 1134 x 30 mm
Weight	31.5kg
Cell	96 cells, N-type monocrystalline
Front glass	2.0mm, anti-reflection coating
Back glass	2.0mm, heat strengthened glass
Frame	Anodized aluminum alloy
Junction box	IP68
Output wire	4.0 mm ²
Wire length	300mm/1200mm/customized length
Connector	MC4 Compatible
Packaging specification	36 pcs/Pallet; 720 pcs/40'HQ

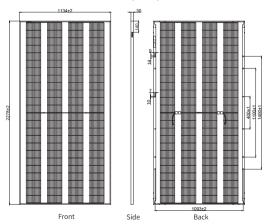
OPERATING PARAMETERS

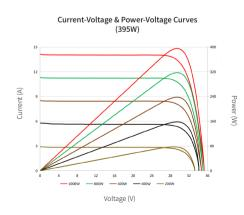
Power tolerance (W)	(0,+5)
Maximum system voltage (V)	1500
Maximum rated fuse current (A)	30
Current operating temperature (°C)	-40~+85 °C
Mechanical load	5400 Pa ∗/ 2400 Pa⊗

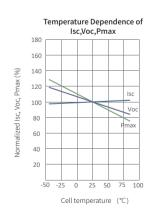
TEMPERATURE PERFORMANCE RATINGS

Temperature coefficient (P _{max})	-0.30 %/°C
Temperature coefficient (V _{oc})	-0.28 %/°C
Temperature coefficient (I_{sc})	+0.04 %/°C
Nominal Module Operating Temperature	43±2°C

MODULE DIMENSIONS (MM)







Scan the QR code to get more information

Web: www.sunovathornova.com

E-mail: info@thornovasolar.com

* The parameters delineated within this datasheet, both technical and monetary, may exhibit variations contingent upon the region. Thornova Solar provides no warranty as to their absolute accuracy. Owing to our unceasing commitment to innovation, research, development, and product enhancement. Thornova Solar provides no warranty as to their dasolute accuracy. Owing to our unceasing commitment to innovation, research, development, and product enhancement. Thornova Solar retains the discretion to amend any information encapsulated in this datasheet without comporate it as an intrinsic component of the legally binding agreement ratified by both parties. The English rendition of this datasheet serves purely as a point of reference. Should discrepancies arise between the English text and versions rendered in other languages, the stipulations of the English version shall take proceedance.





 $^{^{\}star}$ The unmarked tolerance is $\pm 1~\text{mm}$ Length shown in mm